Colab



BSBWHS411

ASSESSOR GUIDE

Implement and monitor WHS policies, procedures and programs

Assessment 2 of 3

Case Study

Version 1.0

Assessment Instructions

Task overview

This assessment is divided into two (2) tasks which are based on a simulated workplace 'Bounce Fitness' and includes a case study and scenarios.

- Task 1: Complete relevant sections of the Bounce Fitness Incident Reporting Form and update relevant sections of the Bounce Fitness WHS Issues Management Log
- Task 2: Complete relevant sections of a Bounce Fitness Risk Assessment Form for a Bounce Fitness partner gym.

Additional resources and supporting documents

- Bounce Fitness Workplace Health and Safety Policy and Procedures
- Bounce Fitness Incident Reporting Form
- Bounce Fitness WHS Issues Management Log
- Bounce Fitness Risk Assessment Form

Commented [VR1]: See Bounce P&P Commented [VR2]: See Bounce Form Commented [VR3]: See Bounce Log Commented [VR4]: See Bounce Form

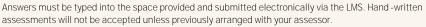
Assessment Information



Submission

You are entitled to three (3) attempts to complete this assessment satisfactorily. Incomplete assessments will not be marked and will count as one of your three attempts.

All questions must be responded to correctly to be assessed as satisfactory for this assessment.

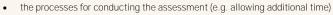


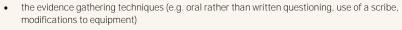


Reasonable adjustment

Students may request a reasonable adjustment for assessment tasks.

Reasonable adjustment usually involves varying:





However, the evidence collected must allow the student to demonstrate all requirements of the unit.

Refer to the Student Handbook or contact your Trainer for further information.



Please consider the environment before printing this assessment.

ASSESSOR GUIDE: BSBWHS411 Implement and monitor WHS policies, procedures and programs Version 1.0

Page **1** of **11**





Case study: Bounce Fitness

Bounce Fitness was incorporated in 2001 and wholly owned by Ms Margaret House. Its head office is in Cairns with centres in Brisbane, Sydney and Melbourne. It has plans to open another centre in Perth in the next two years. It was created for the sole purpose of providing training services but now offers life coaching, remedial massage and other health services.

SCENARIO

You are the newly appointed Assistant Manager at Bounce Fitness; this role also includes the role of

The WHS committee has identified an increase in incidents over the past month, along with unreported incidents in one of Bounce Fitness' partner gyms. You have been tasked by the WHS Committee to investigate these issues. You are required to appropriately document and ensure the work team is aware of all current WHS requirements in relation to the company's organisational policies and procedures and legislative requirements.

In the last WHS Committee meeting, it was identified the previous Assistant Manager was negligent by not fulfilling the company's WHS recordkeeping requirements. Through the following series of tasks, you will:

- Complete forms for two workplace incidents (Task 1)
- Ensure current records are accurate and up-to-date (Task 1 and Task 2)
- 3. Conduct a risk assessment of the partner gym (Task 2)

You are to use the following Bounce Fitness forms to accompany your assessment:

- Bounce Fitness Incident Reporting Form x 2
- Bounce Fitness Issues Management Log
- Bounce Fitness Risk Assessment Form.

Task 1

SCENARIO

There have been two incidents today which have occurred in the gym.

- 1. Lauren Georges, a member of the gym, has tripped over some equipment left by a trainer and twisted her right ankle.
- Sophie Davies, a staff member has reported she has a rash on the palms of her hands which her doctor suspects appeared after using unclean gym equipment.

These incidents have not been recorded. In your role of WHS Officer, you are required to complete the *Bounce* Fitness Incident Reporting Form, for each incident (one form for Lauren Georges and one for Sophie Davies) in line with the Bounce Fitness Work Health and Safety Policy and Procedures and record keeping requirements.

Resources you need:

- Bounce Fitness Workplace Health and Safety Policy and Procedures
- Bounce Fitness WHS Issues Management Log
- Bounce Fitness Incident Reporting Form x 2

Commented [VR5]: See Bounce P&P

Commented [VR6]: See Bounce Issues Log

Commented [VR7]: See Bounce Incident Reporting Form

ASSESSOR GUIDE: BSBWHS411 Implement and monitor WHS policies, procedures and programs Version 1.0

Colab

Page **2** of **11**

Instructions for student

Before completing the Bounce Fitness Incident Reporting Forms, you must refer to the Bounce Fitness WHS Issues Management Log for information to complete this task.

- Complete Sections A-E (excluding Section F (Review) and Section G (Comments)) of the Bounce Fitness Incident Reporting Forms to report on both incidents reported above.
 - a. Complete one (1) form per incident.
 - b. Using information from the Bounce Fitness WHS Issues Management Log, add the following information to each **Bounce Fitness Incident Reporting Form**:
 - two (2) actions in Section D, 'Action Plan'
 - two (2) actions in Section E, 'Action Taken'.
- 2. Update the status of the 'open' issues in the Bounce Fitness WHS Issues Management Log.
 - a. Update the status of these two (2) issues in the Bounce Fitness WHS Issues Management Log captured and actioned in the Bounce Fitness Incident Reporting Forms.
 - b. Check status of all other 'open' issues and update in the Bounce Fitness WHS Issues Management Log as appropriate.

Save these two (2) documents to your desktop.

- Bounce Fitness Incident Reporting Form for each incident.
- Bounce Fitness WHS Issues Management Log (Version 1)

You will upload these to your assessor after you have completed all the assessment tasks for this module.

You will refer to these documents in Assessment 3.

NOTE TO STUDENT

You will explain your findings documented in the two (2) Bounce Fitness Incident Reporting Forms at a WHS Committee Meeting (Assessment 3 Role Play). The meeting will be with one (1) WHS Committee member. In this meeting, you will collaborate and discuss recent incidents at a Bounce Fitness gym and a partner gym (where current controls are insufficient). Together, you will identify and discuss additional controls, decide who will action these, and the dates these must be actioned.

Assessor Marking Guide

Students' answers must demonstrate their ability to complete the Bounce Fitness Incident Reporting Forms and the Bounce Fitness Issues Management Log according to organisational policies and procedures and WHS legislative requirements.

Assessor Checklist

Bounce Fitness Incident Reporting Form: Criteria	Yes	No
Student has:		
Followed instructions provided for task by completing all sections of the form, apart from 'Review' and 'Comments'		
Completed a Bounce Fitness Incident Reporting Form report for Lauren George indicating:		
Twisted right ankle due to tripping over equipment that had not been put away		
Action plan is: (Students should include 2 actions minimum)		

ASSESSOR GUIDE: BSBWHS411 Implement and monitor WHS policies, procedures and programs Version 1.0

Page **3** of **11**



 Put equipment away immediately 		
Place additional signage for staff and members to remind them to put equipment back in correct location		
Ensure all staff are aware of their responsibility to ensure equipment is stored safely and in accordance with WHS requirements		
 Personnel responsible: WHS Officer (student's name) & Gym Manager (no name required)) 🗆	
Date and time: the date and time student is completing the form Actions taken are: (Students should include 2 actions minimum)		
1. Equipment put away within 15 minutes of the issue being identified.		
Additional signage placed within an hour of the issue being identified.		
 Discussed with all staff the importance of ensuring equipment is stored safely and in accordance with Bounce Fitness and WHS requirement 		
Completed a <i>Bounce Fitness Incident Reporting Form</i> for Sophle Davies indicating:		
Rash on hands suggested to be due to unclean equipment		
Action plan is: (Students should include 2 actions minimum)		
1. Clean all gym equipment as per cleaning requirements.		
Ensure all staff are aware of their responsibility to ensure gym WHS and hygiene requirements are followed		
 Personnel responsible: WHS Officer (student's name) 		
Date and time: the date and time student is completing the form		
Actions taken are: (Students should include 2 actions minimum)		
 All equipment cleaned as per cleaning requirements within 24 hours of issue being raised 		
 Discussed with all staff the importance of ensuring that Bounce Fitness WHS and hygiene requirements are followed. 		

An exemplar Bounce Fitness Incident Reporting Form for Lauren George is provided below.

A. Details of the incident

First name and surname of injured party	Lauren George				
Contact details of injured party	0411 333 444				
Date and time of incident (am or pm)	24/4/21 @2:40PM				
Location of incident	Cardio Room 2				
Date of report	24/4/21				
Name and contact	Alex Williams	0455 455 455			
details of witnesses	Click or tap here to enter text.	Click or tap here to enter text.			
	Click or tap here to enter text.	Click or tap here to enter text.			

B. Describe the incident

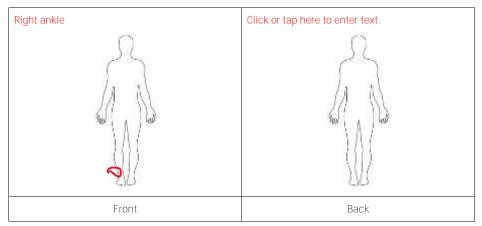
ASSESSOR GUIDE: BSBWHS411 Implement and monitor WHS policies, procedures and programs Version 1.0 Page 4 of 11



Include details related to the cause of the incident including the series of events (timing) leading up to and during the incident, as well as any action taken initially.

Gym member (Lauren Georges) tripped over equipment left out by the trainer and twisted her ankle.

Indicate on the diagram the areas of the body involved in the incident (if applicable) or describe



C. Describe the injury (if applicable)

Sprained right ankle.

D. Action plan

Put equipment away immediately				
Personnel responsible	Trainer			
Date	24/4/21			
Place additional signage for staff and members to remind them to put equipment back in correct location.				
Personnel responsible	WHS Officer/Gym Manager			
Date	24/4/21			

E. Action taken

Equipment put away within 15 minutes of the issue being identified by the Trainer 24/04/2021. Additional signage placed within an hour of the issue being identified 24/04/2021.

ASSESSOR GUIDE: BSBWHS411 Implement and monitor WHS policies, procedures and programs Version 1.0

Page **5** of **11**



Bounce Fitness WHS Issues Management Log: Criteria	
Student has:	
Followed instructions provided for task	
Saved and uploaded <i>Bounce Fitness WHS Issues Management Log</i> as 'Version 1'	
Updated <i>Bounce Fitness WHS Issues Management Log</i> to reflect the following issues as 'Closed':	
Equipment not put away	
Unclean equipment	
Cleaning equipment not available	
Updated Bounce Fitness WHS Issues Management Log to reflect the following item as 'Open'	
Staff not adhering to WHS obligations -equipment left out and not cleaned after class	

An exemplar answer of the updated sections of the *Bounce Fitness Issues Management Log* is provided below

Humber	Over & Time of Issue/ Reporting	issue/Hazarti	Description of Issue	Lacation of Issue	Impacted Individuals and Contact Details	Impact	Priority	Status	Owner	
3	24/64/3031 2-43PM	Equipment not put there	Oyn member (Learns Georges) tripped over equipment left out and twisted askie.	Cardin floors 2	Lauren Georges 0411 535 886 Wikness Alex Williams 0455 455 455	Futher injuries or illinespes	ings.	Cloud	WHS Officer, Gyrs Manager	1.F
	24/04/3023 30:30AM	Unclean equipment	Staff member (Sophie Devies) prevents with rask on palms suspected to be finised to unclear gym opulgitiers.	N/A	Sophie Davies 0400 999 777	Potential spread of disease or infection	Han	Closed	WHS Officer	2.5 req 2.5
5	30/04/2021 9:354M	Cleaning equipment not evailable	No cleaning liquids or cloths available to clean equipment after use.	Doorage	N/s.	Potential surred of disease or infection	Medium	Crosed	WHS Officer	1.91
8	3/05/2021 11:30AM	WHS legislation and	Complaints from gym members and staff that staff members are not following WHS legislation or Sounce Finness WHS policies and procedures	M/A	ALL Shelff	Potential Injuries and illnesses to staff and gan meniters	Medium	Open	WHS Officer	Entr

Task 2

SCENARIO

It was identified there has been an increase in injuries and incidents in one of Bounce Fitness's partner gyms. It was decided you would do an up-to-date risk assessment of the partner gym. You visit the partner gym and using your Smart phone shoot a short 'walk-around' video of the gym and its equipment. You will use the video to identify hazards and complete the risk assessment paperwork.

Resources you need:

- Bounce Fitness Risk Assessment Form
- Bounce Fitness Workplace Health and Safety Policy and Procedures (see: Hierarchy of Control Measures)

Commented [VR8]: See Bounce Form

Commented [VR9]: See Bounce P&P

ASSESSOR GUIDE: BSBWHS411 Implement and monitor WHS policies, procedures and programs Version 1.0 Page 6 of 11



Instructions for student

1. Watch the following mock video of the fictitious 'Fitness Plus' gym and identify five [5] hazards you see in the recording.



- 2. Document the hazards using the supplied *Bounce Fitness Risk Assessment Form*. You are required to complete the following sections:
 - Background information
 - You may use a fictitious address for the Gym
 - Use your own name and contact details as the person conducting the assessment
 - Identify five (5) hazards
 - Description of the risks
 - Current risk controls (if any)
 - Consequences, likelihood, and risk ratings of each hazard
 - If current controls are adequate or not
 - Additional controls if required using the Hierarchy of Controls to identify best outcome
 - 1: Eliminate (best outcome)
 - 2: Substitution, isolation, and engineering controls (only if elimination not possible)
 - 3: Administrative controls (only if elimination and substitution options not possible)
 - 4: Personal protective equipment (PPE) (only if all other controls not possible).
 - Details of who is to action additional controls identified by role (Centre Manager, Assistance Manager, WHS Officer, Staff etc.)
 - NOTE: You are not required to record the date when identified additional controls are to be actioned for the 'Date Completed' section. This will be addressed in Assessment 3.

(Maximum 500 words)

Save and upload the completed Bounce Fitness Risk Assessment Form as Version 1, to your device.

You will upload this to your assessor after you have completed all the assessment tasks for this module. Please note, you will refer to this document in Assessment 3.

ASSESSOR GUIDE: BSBWHS411 Implement and monitor WHS policies, procedures and programs Version 1.0 Page 7 of 11

Colab

NOTE TO STUDENT

You will present the outcomes of the member gym risk assessment at the next WHS Committee Meeting (Assessment 3 Role Play). The meeting will be with one WHS Committee member. In this meeting, you will collaborate and discuss where current controls are insufficient, identify and discuss additional controls, and decide together the dates these will be actioned.

Assessor Marking Guide

Students' answers must demonstrate the ability to identify hazards in the work area according to organisational policies and procedures and WHS legislative requirements.

Students' risk ratings must demonstrate the ability to appropriately describe the risk, identify current risk controls, and categorise consequence rating and likelihood to determine an appropriate risk rating, and determine if more controls are required.

Students must demonstrate the ability to refer to the guides within the Bounce Fitness Risk Assessment Form to complete this form including the Risk Matrix.

Students must demonstrate the ability to use the Hierarchy of Control Measures as referred to in the *Bounce Fitness Workplace Health and Safety Policy and Procedures* document.

Students must identify five (5) hazards identified in the video above (maximum 500 words).

Students must use the supplied Bounce Fitness Risk Assessment Form.

An exemplar answer is captured below:



	estilly Hallands	Description of the risk	Connect risk connects	Convenience rating	Unatificated satisfies	nini nating	Adrepany of existing control (Yes or No)	Did Additional Controls (Non-red prefere on and recogning the risk spiles to the Hermitia of Control Messages)	To be actioned by select select select	Hally completed
EXAMPLE	Loose calding behind treadmills	Prips, falls, electrocustion, sprain, strain could occur because of lose cabling	Appears to be an attempt at covering of some loose cobling	2 - Mosor	2- Untibery	Line	No, current controls are not adequate	Remark transimital if not in use (elimination) Secure cable to wait or floor edge (balotise) Like transmittage (leolation)	Monager – prior to next Whit meeting	DEVANAVAA
1	rice wages equipment left on the floor (with histi, chartotells, resolution both, ropes, swightest pistes)	Trapelluli suscensi	Mo-contraity in pileon	3 - Mulerate	3.1/ke/g	myn	No consent controls in place	Phase ages to remand staff and clients to put overy equipment when freshed polymentalistic contration which states are required to clear from one requirerly (administrative contratio).	Server - 1	Ches or the facility order text.

Additional risks and related information students may identify include:

Identify Hazards	Students' answers must demonstrate the ability to identify hazards according to organisational requirements and organisational policies and procedures.
	 Gym equipment left "loaded" – with weighted plates left on Dumbbells not put back after use

ASSESSOR GUIDE: BSBWHS411 Implement and monitor WHS policies, procedures and programs

Version 1.0

Page **8** of **11**



	Cleaning equipment/ chemicals left out
	Loose cabling behind treadmills
	Equipment which is out of order
	Equipment (exercise bike) placed close to treadmill
	Exercise bikes stored along the window and close to other equipment in use
	Cleaning solutions located near electricals on desk
	 Desk is cluttered with items such as bags, bottles, mugs and keyboards
	 Narrow walkways between equipment/across gym floor
	A lot of equipment in a small space
	Items blocking doorway
	Rowing machine and stepper have equipment and gym mats leaning against them
	Fire extinguisher not easy to access
	Cramped space where client is to sit - bins, cups and equipment next to client
	seat at desk.
Description of	Childents' anguera must demand that an understanding of valeues tricks according to
Description of risk	Students' answers must demonstrate an understanding of relevant risks according to organisational requirements and organisational policies and procedures.
	Possible risks in the video could include, but are not limited to:
	• Trips
	• Sprains
	• Strains
	Abrasions
	• Falls
	Electrocution
	Bruising
	Dislocations
	Chemical burns / adverse reactions
Current Risk	Students' answers must demonstrate the ability to identify current risk controls
Controls	identified in the video.
	Current risk controls include, but are not limited to:
	Large 'STOP' sign outside gym entrance with gym rules
	 Inside entrance to gym, there is a noticeboard with gym rules
	A table with cleaning agents (spray bottle) and paper towels for sanitising
	workstations
	Fire extinguisher
	Yellow/black hazard tape on floor throughout gym
	Do Not Use label attached to unsafe equipment
Consequence,	Students' answers must demonstrate the ability to appropriately categorise risks
likelihood, and	according to organisational policies and procedures and WHS legislative
Risk Rating	requirements.
	I .

ASSESSOR GUIDE: BSBWHS411 Implement and monitor WHS policies, procedures and programs Version 1.0

Page **9** of **11**



	Students' responses will depend on hazards identified however the consequences, likelihood and risk ratings must be based upon the categories outlined in the <i>Bounce Fitness Risk Assessment Form</i> .
Inadequacy of control	Students' answers must demonstrate the ability to make a judgement as to whether the existing control is adequate or not by answering 'Yes' or 'No' in the <i>Bounce Fitness Risk Assessment Form.</i>
Additional controls	Students' answers must demonstrate their ability to identify alternative appropriate control measures, if required, according to the Hierarchy of Control Measures. All scenarios would ideally be managed through (1) elimination OR (2) substitution level controls) based on the HoC listed below. 1. Elimination 2. Substitution, isolation, and engineering controls 3. Administrative controls 4. Personal protective equipment (PPE)
To be actioned by whom and when	Students' answers must demonstrate the ability to use logic and adhere to WHS legislative and organisational policies and procedures when assigning an individual. Students' answers must reflect the table labelled 'Risk Level/Rating and Actions' and include any one of the following for each hazard: Extreme • Workplace Manager • Management WHS/OHS Nominee • Designated staff member High • Workplace Manager and/or • Management WHS/OHS Nominee Medlum • Nominated employee • WHSR / WHSC • Nominated employee • WHS/OHS Representative Low: • Nominated employee WHSR / WHSC Students will determine date to be actioned in the next WHS meeting.
Date completed	Students are unable to complete this section as actions will not have been taken yet.

Risk Assessment Criteria	Yes	No
Student has:		
Followed instructions provided for task		
Identified five (5) hazards		
Provided a brief description of the risks of each hazard		

ASSESSOR GUIDE: BSBWHS411 Implement and monitor WHS policies, procedures and programs Version 1.0 Page 10 of 11



Identified current controls for each risk (or indicated if there are none)	
Appropriately completed each of the three (3) risk ratings for each identified	
hazard (consequence, likelihood, risk)	
Identified the inadequacies of current controls, if relevant	
Suggested additional risk control measures where necessary	
Used form provided	
Saved and uploaded form as 'Version 1'. *EXCLUDING SECTIONS	
Date to be actioned	
'Date completed'.	

Assessment checklist:

Students must have completed all Tasks within this assessment before submitting. This includes:

Task 1		
1	Complete two (2) <i>Bounce Fitness Incident Reports</i>	
2	Update the <i>Bounce Fitness WHS Issues Management Log</i>	
Task 2		
1	Complete the Bounce Fitness Risk Assessment Form	

Congratulations you have reached the end of Assessment 2!

© 2020 Precision Group (Australia)

No part of this resource may be reproduced in any form or by any means, electronic or mechanical, including photocopying or recording, or by an information retrieval system without written permission from Precision Group (Australia). Legal action may be taken against any person who infringes their copyright through unauthorised copying.

These terms are subject to the conditions prescribed under the Australian Copyright Act 1968.

© UP Education Australia Pty Ltd 2024

Except as permitted by the copyright law applicable to you, you may not reproduce or communicate any of the content on this website, including files downloadable from this website, without the permission of the copyright owner.

House of Learning (Provider Number 21583) ABN 21144 869 634 trading as Colab.

ASSESSOR GUIDE: BSBWHS411 Implement and monitor WHS policies, procedures and programs Version 1.0

Page **11** of **11**

